



INDUSTRIAL SEWING MACHINES

PLK-G Series

PLK-G1010/K2/KX/KX9

PLK-G2516/2516YU

PLK-G2010R

PLK-G2516R

Unlimited application potential





Advanced G Series-Equipped with industry-leading machine specifications

1

High-speed sewing with industry-leading tact time

2800 stitches/minute

Industry-leading sewing speed

2

Powerful penetration force even at the start of stitching and thread trimming **750W** direct servomotor increases sewing applications

Industry's top-class penetration force

3

Prevention of skipped stitches and thread breakage even when stitching material thickness changes is ensured using the programmable presser foot height adjustment function.

Digital Feedback Control

Sewing quality improved with new control method

Quicker processing of pattern data with high stitch count power consumpt Pattern creation time minimized up to

Work efficiency increased by 3 to 10-fold (Comparison with PLK-E series)

USB memory & High-speed processing

Direct-drive method reduces power consumption by approximately 40%

(Compared to previous Mitsubishi Electric modeld)

Power consumption reduced in consideration of the environment

Easy expandability for customization and automation

Superior **compatibility** with **host control units** (Mitsubish

Electric programable controller)

Automation support functions



(As of March 2009

Industry-leading Sewing Speed-2800 stitches/min

Feedback for the XY table mechanism is incorporated to realize high-speed intermittent feed sewing. Machine time has been reduced by 20% compared to conventional models.

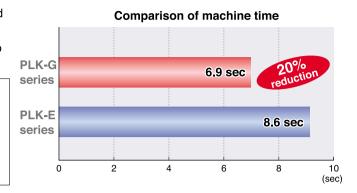
[Measurement conditions]

Sewing data :Square (100mm x 100mm) + diagonal line

Number of stitches :232 stitches Stitch length :3mm


Sewing speed :2,800 stitches/min (PLK-G series)

(2,440 stitches/min (PLK-E series))



Beautiful Stitches

The improved presser foot mechanism and feed mechanism rigidity together with the latest feed control (feedback control) realize beautiful stitches, from low to high speeds, in all areas including corners which follow the sewing data and stitch linearity.

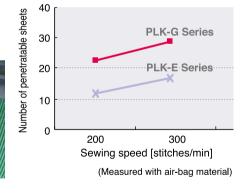


Industry Top-class Penetration Force

The increased power of the 750W direct-drive servo motor provides the industry top-class penetration force. Low-speed sewing (200rpm) at the start of sewing and thread cutting, which was conventionally difficult to carry out, can now be performed with ease.

Increased applications!! Improved stability!!

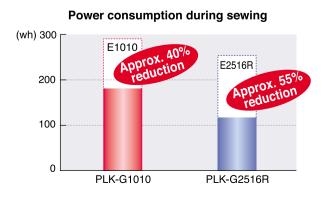




Reduced Power Consumption

The direct-drive method helps to reduce the power consumed during sewing by approximately 40%. Power consumed while waiting is also reduced by approximately 50% by incorporating an XY drive feedback control method.

This electronic sewing machine boasts the market's lowest power consumption in the industrial sewing machine category.

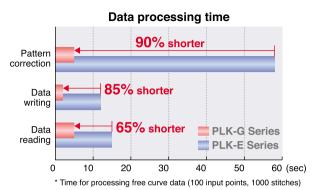


Improved Work Efficiency

Adoption of a USB memory and high-speed processing system has greatly shortened the time required to input and correct data for patterns with many stitches.

The inching key greatly improves the speed during clamp movement, and improves work efficiency.



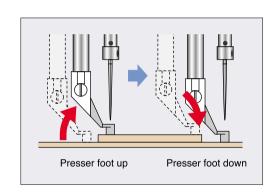


Programmable Presser Foot Height Control

A programmable presser foot height function is incorporated. Skipped stitches and thread breakage can be prevented by changing the presser foot height according to the material

thickness. The programmed presser foot data is saved in the sewing data, so the presser foot height does not need to be adjusted even if the material thickness changes.





Large, High-visibility, Easy-to-use LCD Touch-type Operation Panel

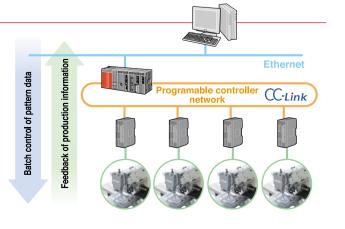
In addition to the basic sewing machine operations¹, this panel can be used to process patterns², confirm the status of the various sensor input and solenoid output signals, and individually set the sewing machine functions and input/output ports.

- •Frequently used switching patterns can be selected quickly with the shortcut button.
- •A simple explanation function is incorporated to display the application of each screen button when the button is touched.
- •When inputting patterns, the clamp frame movement speed can be selected from three different settings.
- ·An easy-to-carry and use shape has been adopted.
- 1: Home return, jog, speed change, pattern call, up/down counter, bobbin winding, etc.
- 2: Pattern call, write, input, correction, conversion, etc.

PLK-G

Factory Automation

Various functions to connect to a production factory's network and support production control, including popular pattern selection using a barcode reader, are incorporated. Compatibility with Mitsubishi Electric programable controllers is outstanding.



Large-size shuttle hook

PLK-G1010/K2/KX/KX9



PLK-G2516/YU



Double-size rotary hook

PLK-G2010R



PLK-G2516R



Options

•Computer software -

Powerful Automation Support Functions

PTN-GX

Sewing data creation software

PTN-GX

Sewing data can be easily created on a personal computer.

CAD data can also be imported.

External data can be imported and converted into sewing data. The operation of an automated device can be easily input and edited on the sewing data.

Sewing machine parameter setting software

PLKG-SET

Settings made using the sewing machine's operation panel can be set using a personal computer.

Sewing machine sequence software

PLKG-STEP

The sewing machine and external device operations can be programmed.

* Supported operating system: Windows® 2000 SP2 or later or Windows® XP SP3 or later
* Microsoft® Windows® is a registered trademark of Microsoft Corporation in the United States and other countries.

| Company | Comp

PTN-GX



PLKG-SE1

Optional Devices



MP-G10-AT

Pneumatic 2-step tensioner



MP-G10-TS

Upper-thread breakage detector



MP-G10-K2 **2-step left/right alternating clamp**

Part name	Туре	G1010	G2516	G2010R	G2516R	Application	
Pneumatic clamp	MP-G10-AO	•	_	_	_	Suitable for materials requiring clamp holding force.	
Pneumatic two-stage clamp	MP-G10-K2	•	_	_	_	The left and right clamps can be lowered independently, simplifying part and label stitching.	
Label sewing unit	MP-G10-AH		_	_	_	Used to stitch the entire periphery of parts or labels.	
Manual type clamp	MP-G20-MF MP-G25-MF	_	_	_	_	The sewing material position can be fine-tuned manually.	
Pneumatic 2-step tensioner	MP-G10-AT	• -	_	-	_	Differences in the thread tension, caused by changes in the stitching direction or thickness, are eliminated.	
Sewing area extension kit	MP-G10-EX	•	_	_	_	The X-axis direction can be expanded by 210mm.	
Upper-thread holding device	MP-G10-TH MP-G20R-TH	• -	-	-	-	Holds trimmed needle thread, preventing the thread from tangling at the start of stitching.	
Upper-thread breakage detector	MP-G10-TS	• -	-	-	-	Stops the sewing machine when needle thread breakage is detected	
Needle cooler	MP-G10-NC	• -	-	-	-	Needle thread breakage caused by heat is prevented by cooling the needle with air.	
Sewing machine head tilting auxiliary component	MP-G10-GS	• -	_	-	_	Force required to lift the sewing machine head is reduced with a gas spring.	
I/O expansion unit	MP-G10-TE	• -	-	_	-	The number of input/output ports which can be connected to the sewing machine are expanded. (12 extra input ports, 12 extra output ports)	

Specifications

Model Item	G1	010 K2-KX-KX9	G2010R	G2516R	G2516						
Stitching style	Single needle lockstitch										
Hook type	Large-size sl	nuttle hook	Double-size rotary hook Large-size shuttle hook								
Sewing area (XxY)	100mm x	100mm(KX-210/KX9-230)	200mm x 100mm	250mm x	160mm(2516YU-300x200)						
Maximum sewing speed	2,800 stitches/min (Depends on Application)										
Feed method	Intermittent or continuous (switchover method)										
Stitching pitch	0.1mm to 20.0mm (resolution 0.1mm)										
Maximum no. of	20,000 stitches/pattern										
stitches	20,000 Siliches/palletti										
Maximum no. of	900 patterns (control panel internal memory)										
stored patterns	900 patterns (control parier internal memory)										
Enlargement/	40 to 2000/ for both V and V avec (variable in 0.40/ atoms)										
reduction function	10 to 200% for both X and Y axes (variable in 0.1% steps)										
Memory medium	USB flash memory (not included with sewing machine)										
	(USB-connected FDD can also be connected)										
Total weight	133	kg	147kg	168.5kg	161.5kg						
Work holder lift stroke	25mm max.		30mm max.								
Work holder method	Electromagnetic	omagnetic Pneumatic									
Presser foot lift stroke	15mm max.										
1 10301 loot lift stroke	(variable in 0.2mm steps)										
Presser foot stroke	4 to 10mm										
Spindle motor	Mitsubishi Electric 750W direct servo motor										
Applicable needle	DP x 17 #18										
Operation panel	5.7" LCD touch panel, white LED backlight										
Outline dimensions	1,200mm (W)	x 867mm (D)	1,200mm (W) x 930mm(D)	1,200mm (W) x	(1,068mm (D)						
	x 1,225n	nm (H)	x 1,230mm (H)	x 1,230mm (H)							
	(excluding the	read stand)	(excluding thread stand)	(excluding th	(excluding thread stand)						
Power supply	220 to 240V, single-phase/3-phase										
	110 to 120V, 380 to 415V (option unit required)										



In order to properly and safely utilize the sewing machines mentioned in this brochure, before starting the operation, please make sure to read the related instruction manuals.



Eco Changes is the Mitsubishi Electric Group's environmental statement, and expresses the Group's stance on environmental management. Through a wide range of businesses, we are helping contribute to the realization of a sustainable society.

MITSUBISHI ELECTRIC CORPORATION

HEAD OFFICE: TOKYO BLDG., 2-7-3, MARUNOUCHI, CHIYODA-KU, TOKYO 100-8310, JAPAN http://www.mtco-web.co.jp/misin/index_e.htm